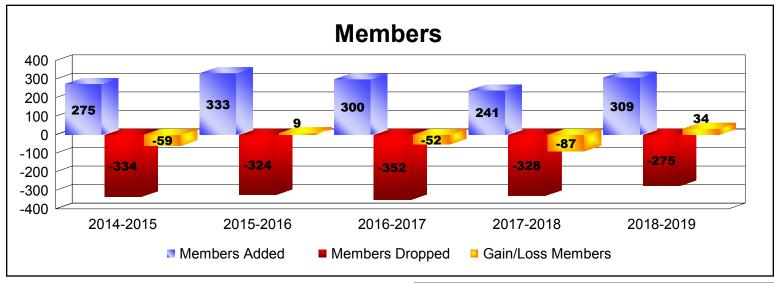
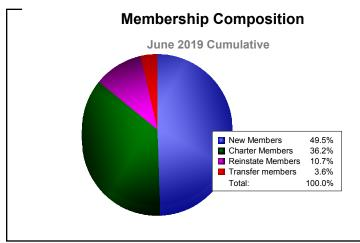
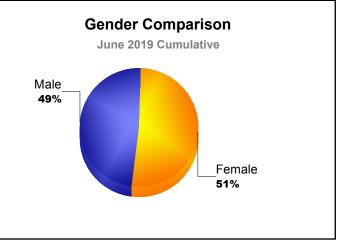
District 35 N FLORIDA

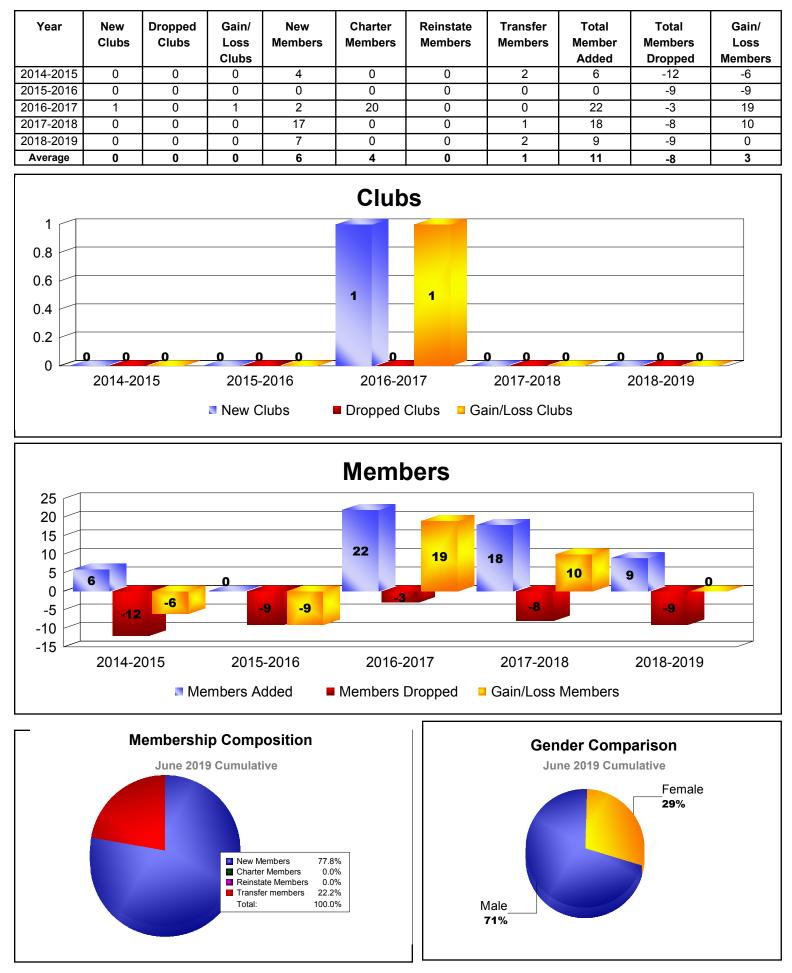
Year	New Clubs	Dropped Clubs	Gain/ Loss Clubs	New Members	Charter Members	Reinstate Members	Transfer Members	Total Member Added	Total Members Dropped	Gain/ Loss Members
2014-2015	2	-6	-4	163	57	17	38	275	-334	-59
2015-2016	3	-1	2	201	83	24	25	333	-324	9
2016-2017	1	-7	-6	167	71	16	46	300	-352	-52
2017-2018	2	0	2	159	46	21	15	241	-328	-87
2018-2019	3	0	3	153	112	33	11	309	-275	34
Average	2	-3	-1	169	74	22	27	292	-323	-31
$\begin{array}{c} 4\\ 2\\ 0\\ -2\\ -4\\ -6\\ -8\end{array}$										
-0 -	2014-20	15 2015-2016		2016	2016-20	2017-2018		3	2018-2019	
			New Clubs		Dropped (Clubs 📮 Ga	Gain/Loss Clubs			



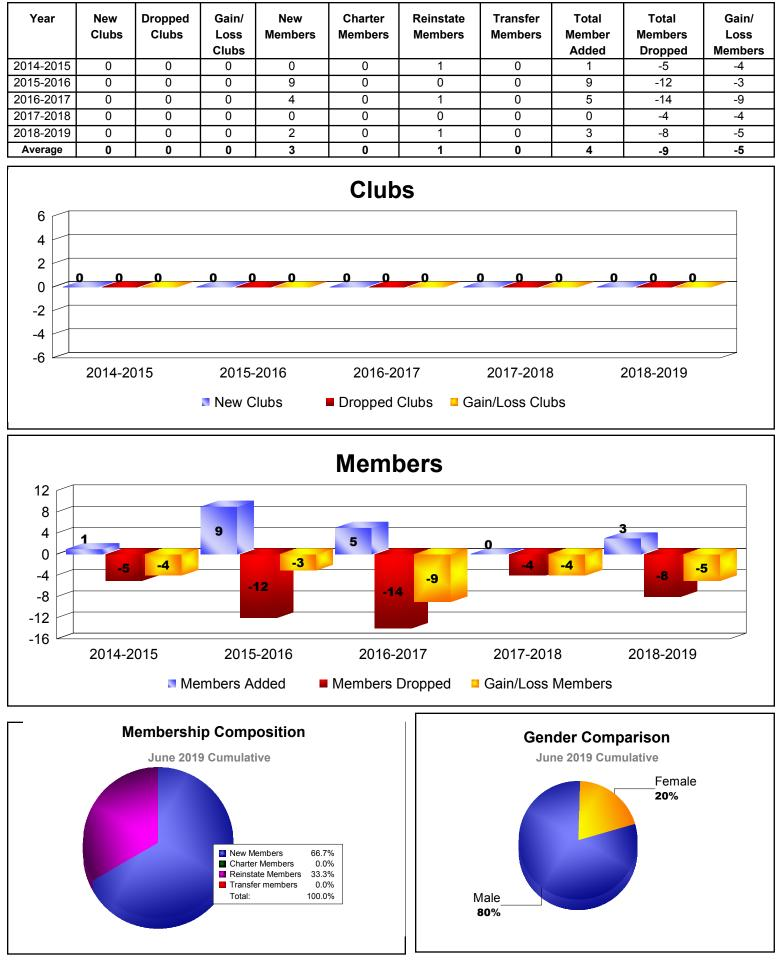




District 35 N ARUBA



District 35 N NETH ANTILLES



MBR0065

District 35 N BAHAMAS

